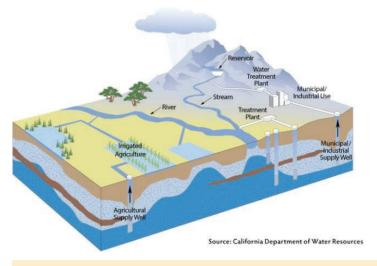
QUICK REFERENCE GUIDE

Produce Safety and Agricultural Water Quality

"The Food Safety Modernization Act (FSMA) Produce Safety Rule (PSR) states that all agricultural water must be of safe and adequate sanitary quality for its intended use (§112.41)"



What is Agricultural Water?

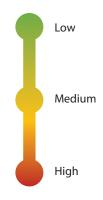
Agricultural water is water that is intended or likely to contact the edible portions of produce or food contact surfaces during growing (pre-harvest) or during/after harvest (post-harvest). The PSR outlines three common sources of agricultural water: **ground water**, **surface water**, and **municipal water**.

Municipal Water is water that is treated and monitored by a local water utility.

Ground Water is water that is found beneath Earth's surface (ex. wells, aquifers).

Surface Water is water that is found or stored on the Earth's surface (ex. rivers, creeks, cistern, ponds, supply tanks).

Risk of Contamination



What's the difference between pre-harvest and post-harvest water?

Pre-harvest Water is any water that is applied directly to produce during growing:

- Irrigation
- Fertigation
- Cooling
- Crop sprays
- Frost protection

Post-harvest Water is any water that is used during and after field harvest of the produce:

- Field packing
- Washing
- Hydro-cooling
- Ice making
- Hand washing

Note: water used for hand washing also counts as postharvest water since it can potentially contact the produce surface.



How do we determine water quality?

Agricultural Water Assessment. This is a component of the proposed FSMA PSR water rule, but is a good practice to evaluate **pre-harvest** water quality regardless. There are four main factors, including agricultural water system(s), agricultural water practices, crop characteristics, and environmental conditions. Based on the assessment, you can discern whether your water is safe to use or not.

Tip: Agricultural Water Assessment Builder can help you evaluate your water quickly and easily!

Access from this <u>link</u> or use this QR-code:

Water Microbial Quality. The Produce Safety Rule *currently* uses a bacteria called generic *E. coli* as an indicator of water quality in **post-harvest** water. *E. coli* is a type of bacteria that is commonly found in animal waste (feces). Based on the number of generic *E. coli* in 100 mL, you can know whether your water is microbially safe to use or not.



Contact your local extension personnel for assistance:

Kansas State University

Katelynn Stull
kjstull@ksu.edu • 913-307-7394

University of Missouri

Patrick Byers

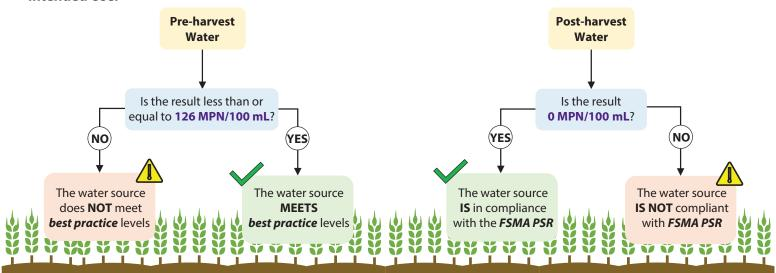
byerspl@missouri.edu • 417-859-2044



QUICK REFERENCE GUIDE

How to Interpret Your Water Quality Test Results

Step 1: Determine if the water source meets best practice/regulation levels. Intended Use:



Step 2: Determine the next steps if the water is not best practices/FSMA-PSR compliant. If the post-harvest water is not compliant:



Discontinue use as soon as practical (switch to municipal water or other safe source) unless corrective measures are applied.

The project is generously funded by a United States Department of Agriculture National Institute of Food and Agriculture Food Safety Outreach Program Grant (FSOP FY19 – 2019-04239). The information and viewpoints do not necessarily reflect the viewpoints and policies of the supporting organizations, cooperating organizations, FDA or USDA.

Prepared by: Yeqi Zhao, Olivia Haley

Reviewed by: Manreet Bhullar, Londa Nwadike, Cal Jamerson

Brand names appearing in this publication are for product identification purposes only. No endorsement is intended, nor is criticism implied of similar products not mentioned.

Publications from Kansas State University are available at bookstore.ksre.ksu.edu

Date shown is that of publication or last revision. Contents of this publication may be freely reproduced for educational purposes. All other rights reserved. In each case, credit Yeqi Zhao and Olivia Haley, *Produce Safety and Agricultural Water Quality*, Kansas State University, August 2023.

A few things you can do if your pre-harvest water does not meet best practice levels:

- Contact your local extension personnel for assistance. Contact information on front.
- Apply a **time interval** between the last irrigation and harvest.
- **Re-inspect** the entire affected agricultural water system for any conditions that are likely to contaminate the water (i.e., animal carcasses).
- Apply **validated treatments** to the water source.
- The treatment must be effective to make the water safe and of adequate sanitary quality for its intended use (i.e., UV, chlorine).





University of Missouri, Lincoln University, U.S. Department of Agriculture, and Local Extension Councils Cooperating. MU Extension is an equal opportunity/ADA institution.

Kansas State University Agricultural Experiment Station and Cooperative Extension Service

K-State Research and Extension is an equal opportunity provider and employer. Issued in furtherance of Cooperative Extension Work, Acts of May 8 and June 30, 1914, in cooperation with the U.S. Department of Agriculture, Director of K-State Research and Extension, Kansas State University, County Extension Councils, Extension Districts.